INTRODUCING

BUILD THE GHOSTBUSTERS...

ECTO-I











LIGHTS AND SOUND

DETAILED INTERIOR

WORKING DOORS

REPLICA ENGINE



YOUR MODEL

A SPOOKILY ACCURATE MOVIE ICON...

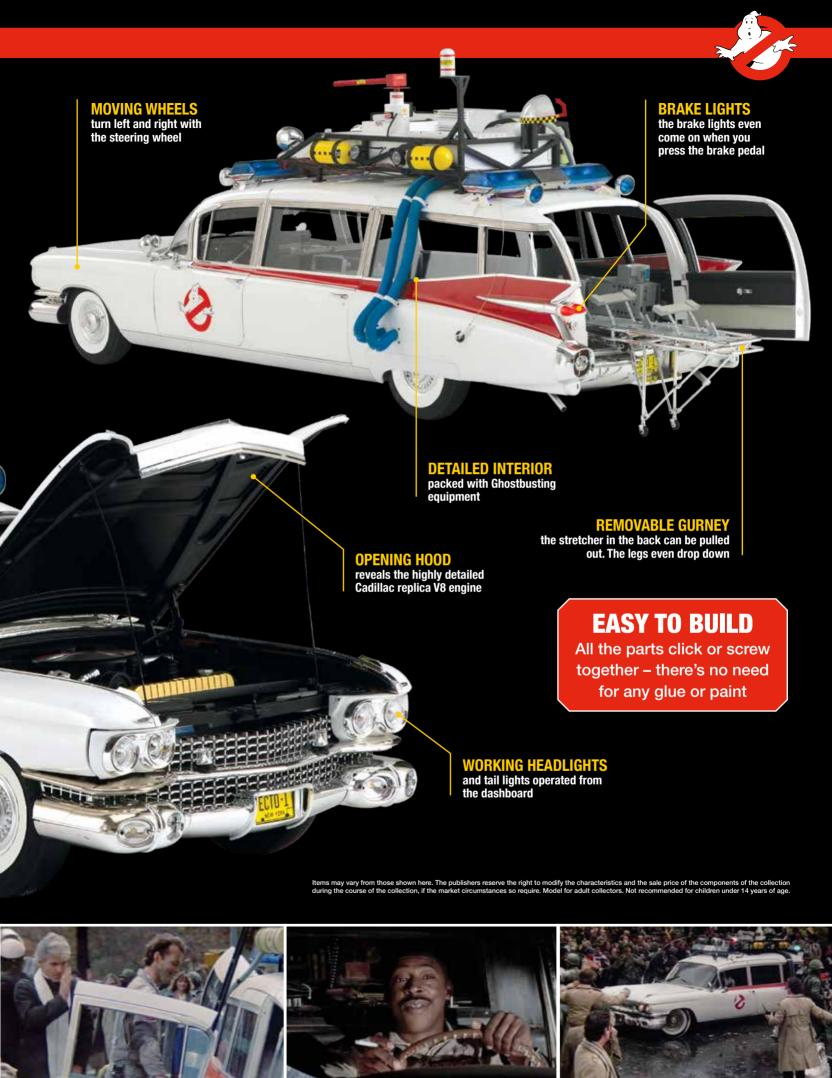
Packed with authentic details inside and out, this 1:8 scale replica is the collector's item that Ghostbusters fans have been waiting for. The model is based on careful study of the original 1959 Cadillac Miller-Meteor ambulance used in the classic 1984 film. It comes together in satisfying weekly installments to create a high-quality display piece with an array of working features.

80 CM (31.5 INCHES) LONG!









FAITHFUL REPLICA

INCREDIBLE DETAIL

Every possible detail of the ECTO-1 has been carefully reproduced in 1:8 scale. The doors, hood, and windows all open, the headlights, tail lights, brake lights, and emergency lights work, the siren sounds, and the steering wheel turns the front wheels. Everything is based on reference to the actual vehicle used in the original Ghostbusters, with the guidance and approval of the film's makers: Ghost Corps.



HEADLIGHTS



ECTO-1's headlights can be activated by pressing a switch on the dashboard.

TAIL LIGHTS AND BRAKE LIGHTS



The brake lights at the rear only come on when you push down on the brake pedal.

REAR WORK STATION



The model replicates every facet of this mini mobile laboratory, right down to the individual switches on the control panels.

FREE-STANDING STRETCHER



The back of Ecto-1 even contains the gurney, which you can slide out of the back of the car.




REPLICA CADILLAC ENGINE



Underneath the die-cast metal hood is a detailed 6.4L Cadillac V8 engine to delight movie buffs and motorheads alike.

SIREN AND EMERGENCY LIGHTS




The five beacon lights, two bars of rotating police lights, and the siren on the roof all work.

PKE-DETECTION ARRAY



The Ghostbusters' spook-detecting roof rack is screen-accurate, and several of the parts are moveable.

REPLICA HUBS AND TIRES



The tires have replica Cadillac hubcabs and Remington tires that are authentic right down to their tread!

DRIVER'S CAB



Open the driver's door to access the working steering wheel, light controls, and the illuminated dashboard.

WINDING WINDOWS




Open any of the four side doors to reveal working miniature window cranks for winding the glazing up and down.

IN YOUR MAGAZINE

SIMPLE INSTRUCTIONS

The opening pages of every magazine provide straightforward instructions that show you exactly how to construct your model. The parts are all named and numbered for easy reference, and the instructions are illustrated with easy-to-follow, step-by-step drawings.

The construction process is very simple, and all the parts simply click or screw together. The only tools you will need are a screwdriver (included) and a pair of pliers.



THE INSIDE STORY


The magazine also provides the inside story of how the team made the Ghostbusters films. This section includes new interviews with the people who made the movies, starting with its star and creator Dan Aykroyd, who reveals where the idea came from and how it evolved over time. There are also contributions from director Ivan Reitman and the visual effects artists who created the ghosts.



OFFICIAL REFERENCE



Keep all your issues in order and in perfect condition with this exclusive binder.



EXCLUSIVE CAP

This specially designed cap for the collection features the official Ecto-1 logo.



ECTO-I NUMBERPLATE


Subscribers will receive a full-size reproduction of the famous number plate 'Ecto-1'.



EXCLUSIVE T-SHIRT

This unique T-shirt features a cross-section design of Ecto-1 showing its interior and rear equipment.





I:8 SCALE MODEL • EASY TO BUILD • DIE-CAST METAL BODY WORKING LIGHTS AND SOUND • 31.5 IN LONG!